NORD-LOCK WASHERS

The original wedge-locking solution





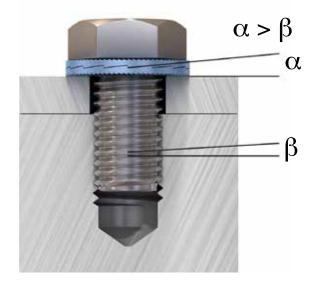


The proven original

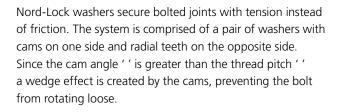


Since the Nord-Lock Group began operations in 1982 we have focused on providing the world's most effective bolt securing system. Our products are based on leading wedgelocking technology and are recognized for their ability to safely secure bolted joints exposed to severe vibration and dynamic loads.

When you choose Nord-Lock you do not only choose a supplier or a manufacturer, you also benefit from a partnership with an expert in bolted joint technology. Our global team of sales engineers work with our clients to solve bolt securing problems in the most demanding applications.



Nord-Lock wedge-locking technology





Nord-Lock wedge-locking products are the ideal choice for critical bolted joints.



Over the years, Nord-Lock washers have been rigorously tested and approved by independent institutes as well as certification authorities.

Proven in Junker vibration test

The Junker test, according to DIN 65151, is considered the most severe vibration test for bolted connections. During the test, the joint is exposed to transverse movements underneath the bolt head / nut, while the clamping force is continuously measured.

Vibration test

Bolt M8, grade 8.8, with clamp length 25 mm

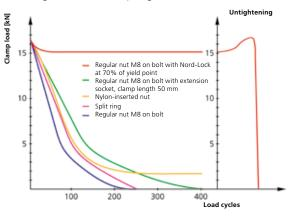


Fig 1: The Junker test shows that Nord-Lock washers safely secured the bolted connection; only a limited amount of tension is initially lost due to normal settlements. The wedge-locking function is verified through the clear increase in tension during untightening. All other bolt locking methods in the test failed to prevent loosening of the joint.

Nord-Lock washers are proven as a safe bolt securing system according to DIN 65151 tests performed by the independent research organizations IMA and CETIM. In addition, Nord-Lock personnel performs over 10,000 live Junker vibration tests around the globe every year. Would you like to see a live demonstration? Find your nearest representative through **www.nord-lock.com/contact**

Proven according to NASM impact & vibration test

The National Aerospace test, according to NASM 1312-7, is a test method originally developed by the U.S. military to test bolted connections' resilience against impact and vibration.



Fig 2: Drawing of the test rig. The assembled parts are vibrated vertically and the joints are subjected to two impacts per cycle. The impacts are parallel to the bolt. The arrow displays the direction of vibration during the test. After testing, the fasteners are inspected for rotation.

Nord-Lock washers are proven as a safe bolt securing system according to NASM 1312-7 tests performed by the independent organization Det Norske Veritas (DNV). If you wish to perform your own real-life testing and evaluation of Nord-Lock washers for your application, you can order samples through **www.nord-lock.com/contact**

Proven and certified by TÜV

Nord-Lock washers have been certified for safety and quality by TÜV, a leading international institute in quality and safety certification. In a two-step process, TÜV monitored and succesfully approved both Nord-Lock washers and Nord-Lock's production facilities.



Widely used & globally approved



Nord-Lock washers are high end products with documented success in many industries. Our washers are approved by several industry standards and specified by numerous international companies.

Industries where Nord-Lock washers are used

Nord-Lock washers are used in industries such as: energy, transportation, offshore, mining and quarrying, construction and bridge building, manufacturing and processing, ship building, forestry and agriculture, heavy vehicles, and military. The number of industries that use Nord-Lock washers is continuously growing. Often joints do not start to loosen until an application is in regular use, therefore Nord-Lock washers are commonly retrofitted during maintenance, repair and overhaul procedures.

Certificates & approvals

The most prominent of our certificates are:

- DIBt (Deutsches Institut f
 ür Bautechnik)
- DNV (Det Norske Veritas)
- EBA (Eisenbahn-Bundesamt)
- TÜV (Technischer Überwachungs-Verein)

Quality & environmental assurance

- ISO 9001
- ISO 14001
- Licensed by Dörken to perform Delta Protekt[®] surface coating in-house
- RoHs, ELV and Reach compliant
- Full traceability

For more information or a complete list of certificates and approvals, please visit our website or contact your nearest Nord-Lock representative.



Traceability

Nord-Lock washers are rigorously tested in all steps of production to verify that the quality requirements are met. Each batch is assigned a control number which ensures full traceability and confirms that the washer is a genuine Nord-Lock article. The control number is printed on the package and products are laser marked, enabling full traceability down to first assembly – even when using bin systems for fastener supply.



Nord-Lock laser marks various sizes of our products with the Nord-Lock brand name, control number and a type code. This is to ensure that all of our customers receive genuine Nord-Lock washers and enables full traceability down to the first assembly.

Laser marking, type code table

Washer type	Code
Steel washers, Delta Protekt [®] coating	flZn
Stainless steel washers	SS
254 SMO [®]	254
INCONEL [®] / HASTELLOY [®] C-276	276
INCONEL [®] 718	718

The key to efficient & secure operations



Nord-Lock washers provide more than just a safe locking function, using our washers also improves the general performance of a bolted joint.

Product benefits

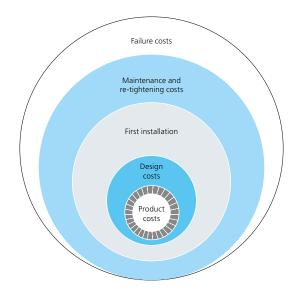
- Maintains high clamp load and thereby ensures the function of the joint
- Quick and easy to install and remove with standard tools
- Locking function not affected by lubrication
- Defined and uniform friction conditions which result in a more accurate preload
- Same temperature characteristics as standard bolt / nut
- Reusable in addition, Nord-Lock washers do not affect the reusability of fasteners
- The washers are hardened and can support and distribute great loads
- Washers with enlarged outer diameter available for flanged bolts / nuts
- High corrosion resistance
- Can be used with fasteners up to grade 12.9 (ASTM A574)
- Reliable locking, even for joints with short clamp length
- Secures fasteners at both high and low preloads
- No retightening needed
- Verifiable locking function
- Elegant solution and problem solving modern engineering

More than a physical product

Nord-Lock offers more than just secure bolted joints. When designing an application, it is important to consider the result it will generate throughout the entire lifespan. When using Nord-Lock products you also benefit from our experience and knowledge. We guide you towards the most beneficial and effective bolt design.

Life Cycle Profitability

Over the operational life cycle, Nord-Lock products give increased operational reliability and lower maintenance costs while significantly reducing the risks of production stops, accidents and warranty claims. We help you examine all cost factors related to bolted joints.



Nord-Lock products can help you increase your profitability by considering the complete life cycle cost for bolt securing.

Technical Centers

Our skilled and innovative staff is available to help, review and discuss your applications in order to optimize the design of your bolted connections. Many companies take advantage of the extended services we offer in our in-house laboratories located in Europe, North America and Asia. These services comprise customized tests, failure analysis and joint calculations. In addition, we offer on-site and remote product training and installation services.

Using Nord-Lock washers



Nord-Lock washers are easy and effective to use while ensuring structural security for applications exposed to vibration and dynamic loads.

Installing the washers

The pre-assembled washers are installed in pairs, cam face to cam face. Nord-Lock recommends lubrication when possible.

Tightening

Tighten Nord-Lock washers with standard tools according to the guidelines (on page 9-11). Tightening guidelines for other bolt grades are available through your Nord-Lock representative.

Untightening


Untightening Nord-Lock washers is as simple as tightening. Note that since the locking function is not based on increased friction, the untightening torque is generally lower than the tightening torque. Therefore it is not possible to measure offtorque as verification of locking function.

Reusing Nord-Lock

Nord-Lock washers can normally be reused. As with all fasteners, they should be inspected for wear before reassembly. Make sure that the washers are reinstalled correctly cam face to cam face. Nord-Lock recommends lubrication of fasteners before reuse in order to minimize changes in friction conditions.



Possible to verify the locking function



When untightening a bolt secured by Nord-Lock washers, check that sliding occurs between the cam faces.



After disassembly, impression marks must be visible on both the fastener and the contact surface.

When the two criteria above are met, you have verified the locking function of the Nord-Lock washers.

Utilize the advantages of lubrication

Nord-Lock recommends the use of a high quality, anti-seize lubricant as it improves the tightening results. It is especially beneficial for large sized bolts and stainless steel applications. The Nord-Lock wedge-locking function provides safe locking in both dry and lubricated conditions. Benefits of lubricated fasteners include:

- Improved reusability
- Reduced friction and deviation
- Facilitated assembly and disassembly
- Reduced torsion stress due to minimized thread friction
- Avoided galling and thread seizure
- Additional protection against corrosion



Nord-Lock washer material / type guide

Application parameter	Steel washers	Stainless steel (ss) washers	254 SMO [®] washers	INCONEL [®] / HASTELLOY [®] C-276 washers	INCONEL [®] 718 washers
Steel type (EN)	1.7182 or equivalent	1.4404 or equivalent	1.4547 or equivalent	2.4819 or equivalent	2.4667 or equivalent
Examples of applications	General steel applications	General stainless steel applications. Non chlorine / acid environments	General salt water applications, pumps, chloride applications, heat exchangers, nuclear, desalination, food processing & medical equipment	General acidic environments, process and chemical industry, evaporators, offshore downhole tooling	Applications with high temperatures, gas turbines, turbo chargers, incinerators
Available for bolt sizes	#5 to 5" (see page 8 for dimensions)	#5 to 3 1/8" (see page 10 for dimensions)	#5 to 1 1/2" (see page 11 for dimensions)	#5 to 1 1/2" available upon request	#5 to 1 1/2" available upon request
Washer types	Regular outer diameter (NL3–NL130) Enlarged outer diameter (NL3.5sp–NL36sp)	Regular outer diameter (NL3ss–NL80ss) Enlarged outer diameter (NL3.5spss–NL30spss)	Regular outer diameter (NL3ss-254–NL39ss-254) Enlarged outer diameter (NL3.5spss-254– NL27spss-254)	Regular outer diameter (NL3ss-276–NL39ss-276) Enlarged outer diameter (NL3.5spss-276– NL27spss-276)	Regular outer diameter (NL3ss-718–NL39ss-718) Enlarged outer diameter (NL3.5spss-718– NL27spss-718)
Treatment Surface coating	Through hardened Delta Protekt [®] base coat (KL100) and top coat (VH302GZ)	Surface hardened	Surface hardened	Surface hardened	Surface hardened
Washer hardness*	≥ 465 HV1	≥ 520HV0.05	≥ 600HV0.05	≥ 520HV0.05	≥ 620HV0.05
Corrosion resistance	Minimum 600 hours in salt spray test (according to IS09227)	PREN 27**	PREN 45**	PREN 68**	PREN 29**
Bolt grades	Up to ASTM A574	Up to ASTM F593	Up to ASTM F593	Up to ASTM F593	Up to ASTM F593
Temperature range***	-58F to 392F	-256F to 932F	-256F to 932F	-256F to 932F	-256F to 1292F

* In order to assure the unique mechanical locking function of the Nord-Lock washers, the hardness of the mating surfaces must be lower than the hardness of the Nord-Lock washers (see table above).

** PREN (Pitting Resistance Equivalent Number) = %Cr + 3.3x%Mo + 16x%N. Figures in table valid for raw material. A higher PRE number indicates better corrosion resistance.

*** Temperature recommendations based on information from the raw material supplier. Locking function not affected within the specification.

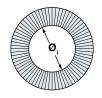
Nord-Lock steel washers

EN 1.7182 or equivalent, zinc flake coating (Delta Protekt®), through hardened

Dimension chart

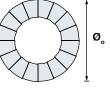
Washer size	Bolt UNC	size Metric	ø _i [inch]	ø [inch]	Thickness T [inch]	Min. package [pairs]	Approx. weight lbs / 100 pairs
NL3	#5	M3	0.13	0.28	0.07	200	0.07
NL3.5	#6	M3.5	0.15	0.30	0.07	200	0.09
NL3.5sp	#6	M3.5	0.15	0.35	0.07	200	0.13
NL4	#8	M4	0.17	0.30	0.07	200	0.09
NL4sp	#8	M4	0.17	0.35	0.07	200	0.13
NL5	#10	M5	0.21	0.35	0.07	200	0.11
NL5sp	#10	M5	0.21	0.43	0.07	200	0.24
NL6		M6	0.26	0.43	0.07	200	0.15
NL6sp		M6	0.26	0.53	0.10	200	0.44
	1/4″				0.10		
NL1/4"			0.28	0.45		200	0.18
NL1/4"sp	1/4"	140	0.28	0.53	0.10	200	0.40
NL8	5/16"	M8	0.34	0.53	0.10	200	0.33
NL8sp	5/16"	M8	0.34	0.65	0.10	200	0.62
NL3/8"	3/8″		0.41	0.65	0.10	200	0.51
NL3/8″sp	3/8″		0.41	0.83	0.10	200	1.06
NL10		M10	0.42	0.65	0.10	200	0.49
NL10sp		M10	0.42	0.83	0.10	200	1.04
NL11	7/16″	M11	0.45	0.73	0.10	200	0.64
NL12		M12	0.51	0.77	0.10	200	0.64
NL12sp		M12	0.51	1.00	0.13	100	2.05
NL1/2"	1/2″		0.53	0.77	0.10	200	0.60
NL1/2"sp	1/2″		0.53	1.00	0.13	100	1.98
NL14	9/16″	M14	0.60	0.91	0.13	100	1.23
NL14sp	9/16″	M14	0.60	1.21	0.13	100	3.11
NL16	5/8″	M16	0.67	1.00	0.13	100	1.48
NL16sp	5/8″	M16	0.67	1.21	0.13	100	2.82
NL18	5,6	M18	0.77	1.14	0.13	100	1.96
NL18sp		M18	0.77	1.36	0.13	100	3.48
NL3/4"	3/4"	MITO	0.79	1.21	0.13	100	2.31
NL3/4"sp	3/4"		0.79	1.54	0.13	100	4.85
	5/4	M20	0.79		0.13		2.05
NL20				1.21		100	4.61
NL20sp	7/0//	M20	0.84	1.54	0.13	100	
NL22	7/8″	M22	0.92	1.36	0.13	100	2.76
NL22sp	7/8″	M22	0.92	1.65	0.18	50	7.03
NL24		M24	1.00	1.54	0.13	100	3.83
NL24sp		M24	1.00	1.91	0.18	50	9.94
NL1"	1″		1.10	1.54	0.13	100	3.37
NL1"sp	1″		1.10	1.91	0.18	50	9.26
NL27		M27	1.12	1.65	0.23	50	6.92
NL27sp		M27	1.12	1.91	0.23	25	11.62
NL30	1 1/8″	M30	1.24	1.85	0.23	50	9.04
NL30sp	1 1/8″	M30	1.24	2.30	0.26	25	18.91
NL33	1 1/4″	M33	1.35	1.91	0.23	25	8.58
NL33sp	1 1/4″	M33	1.35	2.30	0.26	25	17.63
NL36	1 3/8"	M36	1.47	2.17	0.26	25	12.10
NL36sp	1 3/8"	M36	1.47	2.48	0.26	25	20.17
NL39	1 1/2"	M39	1.59	2.30	0.26	25	12.99
NL42		M42	1.70	2.48	0.26	25	17.57
NL45	1 3/4"	M45	1.82	2.76	0.28	25	22.49
NL48		M48	1.95	2.95	0.28	25	26.46
NL52	2″	M52	2.11	3.15	0.28	25	28.66
NL56	2 1/4"	M56	2.33	3.35	0.28	10	29.76
NL60	2 1/7	M60	2.48	3.54	0.28	10	33.51
NL60	2 1/2"	M64	2.46	3.54	0.28	10	36.82
	Z 1/Z						62.17
NL68		M68	2.80	3.94	0.37	1	
NL72	٦ <i>"</i>	M72	2.96	4.13	0.37	1	67.68
NL76	3"	M76	3.11	4.33	0.37	1	73.41
NL80	3 1/8″	M80	3.27	4.53	0.37	1	79.37
NL85		M85	3.47	4.72	0.37	1	83.33
NL90		M90	3.64	5.12	0.37	1	105.16
NL95		M95	3.83	5.31	0.37	1	109.79
NL100	4″	M100	4.07	5.71	0.37	1	129.85
NL105		M105	4.27	5.91	0.37	1	135.14
NL110		M110	4.46	6.10	0.37	1	139.99
NL115		M115	4.66	6.50	0.37	1	166.01
NL120		M120	4.86	6.69	0.37	1	171.74
NL125		M125	5.06	6.81	0.37	1	168.87
NL130	5″	M130	5.25	7.01	0.37	1	174.60

NL3-NL8 $Ø_i \pm 0.004$ inch NL10-NL42 $Ø_i \pm 0.008$ inch NL45-NL130 Ø_i+0.02/-0 inch



NL3-NL24 (NL1") Ø₀±0.008 inch NL27–NL42 Ø_o±0.012 inch NL45-NL130 Ø_+0/-0.08 inch

NL3-NL42



T±0.01 inch 7 $\overline{\mathcal{A}}$ т NL45-NL130 T±0.03 inch

Note that washers with thickness 0.26 inch have a thickness tolerance +0.0 / -0.02 inch

• Please consult our website for current dimensions and 2D / 3D CAD models: www.nord-lock.com/cad

Nord-Lock steel washers of sizes 3-42 and with zinc flake coating are standard stock items, yet subject to prior sale.

Nord-Lock steel washers with electro zinc plated **bolt (grade 5)**

				Oil, G _F =75% μ _{th} =0,08, μ _h =0,18		e, G _F =75% , μ _h =0,19		_F =55%), μ _h =0,2
Washer size	Bolt size	Pitch [TPI]	Torque [ftlb]	Clamp load [lb]	Torque [ftlb]	Clamp load [lb]	Torque [ftlb]	Clamp load [lb]
NL3	#5	40	1.1	559	1.1	559	1.1	410
NL3.5	#6	32	1.4	640	1.5	640	1.4	469
NL4	#8	32	2.5	983	2.6	983	2.5	721
NL5	#10	24	3.7	1,234	3.9	1,234	3.7	905
NL1/4"	1/4	20	8.8	2,235	9.1	2,235	8.8	1,639
NL8	5/16	18	18	3,674	18	3,674	18	2,694
NL3/8"	3/8	16	31	5,424	32	5,424	31	3,978
NL11	7/16	14	49	7,439	50	7,439	50	5,455
NL1/2"	1/2	13	75	9,920	77	9,920	76	7,271
NL14	9/16	12	107	12,712	111	12,712	109	9,322
NL16	5/8	11	148	15,786	153	15,786	151	11,576
NL3/4"	3/4	10	258	23,335	267	23335	266	17,112
NL22	7/8	9	414	32,195	429	32,195	427	23,609
NL1"	1	8	627	42,228	650	42,228	645	30,967
NL30	1 1/8	7	784	46,860	812	46,860	806	34,364
NL33	1 1/4	7	1091	59,427	1130	59,427	1127	43,580
NL36	1 3/8	6	1433	70,864	1485	70,864	1478	51,967
NL39	1 1/2	6	1880	86,147	1949	86,147	1949	63,174

Cu/C paste = copper/graphite paste (Molykote® 1000) Oil = WD40 has been used. $G_F = Ratio of yield point.$ When tightening according to guidelines and with no deviation, this is the pre-stress achieved expressed as % of yield point. $\mu_{th} =$ thread friction coefficient

 μ_{h} = under head friction coefficient

Thread friction coefficients have theoretical values but are verified through testing. Under head friction coefficients have been established by tests.

Torque guidelines for other bolt grades are available through your local Nord-Lock representative.

Nord-Lock steel washers with non-plated **bolt (grade 8)**

				$G_{F}=71\%$ Cu/C paste, $G_{F}=75\%$ 08, $\mu_{h}=0,14$ $\mu_{th}=0,07, \mu_{h}=0,15$		
Washer size	Bolt size	Pitch [TPI]	Torque [ftlb]	Clamp load [lb]	Torque [ftlb]	Clamp load [lb]
NL3	#5	40	1.3	748	1.3	790
NL3.5	#6	32	1.6	856	1.7	905
NL4	#8	32	2.9	1,315	3.0	1,389
NL5	#10	24	4.3	1,651	4.6	1,744
NL1/4"	1/4	20	10	2,990	11	3,159
NL8	5/16	18	20	4,915	22	5,192
NL3/8"	3/8	16	36	7,256	38	7,665
NL11	7/16	14	56	9,951	60	10,511
NL1/2"	1/2	13	86	13,270	91	14,017
NL14	9/16	12	123	16,771	131	17,963
NL16	5/8	11	170	21,117	180	22,307
NL3/4"	3/4	10	296	31,214	315	32,973
NL22	7/8	9	475	43,067	505	45,493
NL1″	1	8	718	56,488	764	59,671
NL30	1 1/8	7	1020	71,192	1085	75,203
NL33	1 1/4	7	1417	90,284	1506	95,370
NL36	1 3/8	6	1864	107,660	1982	113,725
NL39	1 1/2	6	2445	130,878	2598	138,251

1 lbf = 4.448 N 1 ft-lb = 1.356 Nm

Nord-Lock steel washers with non-plated **bolt**, (grade 9)

			Oil, G _r µ _{th} =0,06	=65% δ, μ _h =0,1		e, G _F =70% , μ _h =0,09
Washer size	Bolt size	Pitch [TPI]	Torque [ftlb]	Clamp load [lb]	Torque [ftlb]	Clamp load [lb]
NL3	#5	40	1.2	840	1.2	905
NL3.5	#6	32	1.4	962	1.5	1,036
NL4	#8	32	2.5	1,478	2.7	1,591
NL5	#10	24	3.8	1,855	4.1	1,998
NL1/4"	1/4	20	8.9	3,360	9.5	3,618
NL8	5/16	18	18	5,522	19	5,947
NL3/8"	3/8	16	31	8,152	33	8,779
NL11	7/16	14	49	11,180	52	12,040
NL1/2"	1/2	13	74	14,909	79	16,056
NL14	9/16	12	106	19,106	113	20,575
NL16	5/8	11	146	23,726	156	25,551
NL3/4"	3/4	10	254	35,071	272	37,769
NL22	7/8	9	407	48,388	435	52,110
NL1"	1	8	614	63,468	656	68,350
NL30	1 1/8	7	873	79,988	932	86,141
NL33	1 1/4	7	1208	101,439	1290	109,242
NL36	1 3/8	6	1594	120,691	1702	130,266
NL39	1 1/2	6	2083	147,048	2225	158,360

Nord-Lock stainless steel washers

EN 1.4404 (AISI 316L) or equivalent, surface hardened

EN 1.4404 is an austenitic chromium-nickel stainless steel containing molybdenum. This stainless steel also has extra low carbon content in order to reduce the risk of chromium-carbide precipitation. EN 1.4404 is one of the most commonly used stainless steel grades and Nord-Lock washers made of EN 1.4404 are suitable for most applications where no chlorides or acids are present.

Dimension chart

Washer size	Bolt	size	ø	ø	Thickness T	Min.	Approx.
			[inch]	[inch]	[inch]	package	weight
	UNC	Metric				[pairs]	lbs / 100 pairs
NL3ss	#5	M3	0.13	0.28	0.09	200	0.09
NL3.5ss	#6	M3.5	0.15	0.30	0.09	200	0.09
NL3.5spss	#6	M3.5	0.15	0.35	0.09	200	0.15
NL4ss	#8	M4	0.17	0.30	0.09	200	0.09
NL4spss	#8	M4	0.17	0.35	0.09	200	0.15
NL5ss	#10	M5	0.21	0.35	0.09	200	0.13
NL5spss	#10	M5	0.21	0.43	0.09	200	0.24
NL6ss		M6	0.26	0.43	0.09	200	0.20
NL6spss		M6	0.26	0.53	0.08	200	0.35
NL1/4"ss	1/4″		0.28	0.45	0.09	200	0.20
NL1/4"spss	1/4″		0.28	0.53	0.09	200	0.33
NL8ss	5/16"	M8	0.34	0.53	0.08	200	0.26
NL8spss	5/16"	M8	0.34	0.65	0.08	200	0.51
NL3/8″ss	3/8″		0.41	0.65	0.08	200	0.42
NL3/8"spss	3/8″		0.41	0.83	0.08	200	0.84
NL10ss		M10	0.42	0.65	0.08	200	0.40
NL10spss		M10	0.42	0.83	0.08	200	0.82
NL11ss	7/16″	M11	0.45	0.73	0.09	200	0.57
NL12ss		M12	0.51	0.77	0.08	200	0.51
NL12spss		M12	0.51	1.00	0.12	100	1.81
NL1/2"ss	1/2 "		0.53	0.77	0.08	200	0.49
NL1/2"spss	1/2 "		0.53	1.00	0.13	100	1.77
NL14ss	9/16"	M14	0.60	0.91	0.12	100	1.08
NL14spss	9/16″	M14	0.60	1.21	0.13	100	2.89
NL16ss	5/8″	M16	0.67	1.00	0.12	100	1.30
NL16spss	5/8"	M16	0.67	1.21	0.13	100	2.49
NL18ss		M18	0.77	1.14	0.13	100	1.76
NL18spss		M18	0.77	1.36	0.13	100	3.44
NL3/4"ss	3/4"		0.79	1.21	0.13	100	2.12
NL3/4"spss	3/4"		0.79	1.54	0.13	100	4.63
NL20ss		M20	0.84	1.21	0.12	100	1.81
NL20spss		M20	0.84	1.54	0.13	100	4.54
NL22ss	7/8″	M22	0.92	1.36	0.13	100	2.71
NL22spss	7/8″	M22	0.92	1.65	0.13	50	4.92
NL24ss		M24	1.00	1.54	0.13	100	3.51
NL24spss		M24	1.00	1.91	0.13	50	7.72
NL1"ss	1″		1.10	1.54	0.13	100	3.13
NL1"spss	1″		1.10	1.91	0.13	50	6.15
NL27ss		M27	1.12	1.65	0.27	50	7.61
NL27spss	1 1 /0 //	M27	1.12	1.91	0.27	25	11.77
NL30ss	1 1/8"	M30	1.24	1.85	0.27	50	9.90
NL30spss	1 1/8"	M30	1.24	2.30	0.27	25	20.20
NL33ss	1 1/4"	M33	1.35	1.91	0.27	25	9.43
NL36ss	1 3/8" 1 1/2"	M36	1.47	2.17	0.27	25	13.14
NL39ss	1 1/2	M39 M42	1.59 1.70	2.30 2.48	0.27	25 25	14.86 16.50
NL42ss NL45ss	1 2///"						
NL48ss	1 3/4"	M45 M48	1.82 1.95	2.76 2.95	0.27	25 25	22.49 26.46
NL52ss	2″	M52	2.11	3.15	0.27	1	39.77
NL56ss	2 1/4"	M56	2.33	3.35	0.35	1	46.96
NL60ss	2 1/4	M60	2.48	3.54	0.35	1	51.81
NL64ss	2 1/2"	M64	2.40	3.74	0.35	1	56.88
NL68ss	2 1/2	M68	2.80	3.94	0.35	1	62.17
NL72ss		M72	2.96	4.13	0.35	1	67.68
NL76ss	3″	M76	3.11	4.33	0.35	1	73.41
NL80ss	3 1/8"	M80	3.27	4.53	0.35	1	79.37
1120033	5 1/0	11100	3.21		0.55		10.01

Nord-Lock washers made of stainless steel are standard stock items, yet subject to prior sale.

 $\begin{array}{l} \text{NL3ss} - \text{NL8ss} \\ \textbf{\emptyset}_i \pm 0.004 \text{ inch} \\ \text{NL10ss} - \text{NL42ss} \\ \textbf{\emptyset}_i \pm 0.008 \text{ inch} \\ \text{NL45ss} - \text{NL80ss} \\ \textbf{\emptyset}_i + 0.02/\text{-0 inch} \end{array}$



ø

т

NL3ss – NL24ss (NL1"ss) Ø_o±0.008 inch NL27ss – NL42ss Ø_o±0.012 inch NL45ss – NL80ss Ø_o+0/-0.08 inch

NL3ss – NL24ss (NL1"ss) T±0.01inch

NL27ss – NL42ss T+0/-0.02 inch



- Please consult our website for current dimensions and 2D / 3D CAD models: www.nord-lock.com/cad
- Information regarding changes in materials and dimensions are available through www.nord-lock.com/pcn

 $\overline{}$

Torque guidelines

Nord-Lock stainless steel washers with stainless steel bolt, lubricated with copper/graphite paste (Molykote® 1000).

				⁵ _F =65% μ _h =0,13	304ss, 0 µ _{th} =0,14,	
Washer size	Bolt size	Pitch [TPI]	Torque [ftlb]	Clamp load [lb]	Torque [ftlb]	Clamp load [lb]
NL3ss	#5	40	0.6	342	0.7	342
NL3.5ss	#6	32	0.8	392	0.9	392
NL4ss	#8	32	1.4	602	1.5	602
NL5ss	#10	24	2.1	756	2.3	756
NL1/4" ss	1/4	20	5.1	1,368	5.3	1,368
NL8ss	5/16	18	10	2,249	11	2,249
NL3/8"ss	3/8	16	18	3,320	19	3,320
NL11ss	7/16	14	28	4,553	30	4,553
NL1/2 "ss	1/2	13	43	6,072	46	6,072
NL14ss	9/16	12	62	7,781	66	7,781
NL16ss	5/8	11	85	9,663	90	9,663
NL3/4" ss	3/4	10	103	9,884	110	9,884
NL22ss	7/8	9	165	13,637	176	13,637
NL1"ss	1	8	250	17,886	266	17,886
NL30ss	1 1/8	7	355	22,542	377	22,542
NL36ss	1 3/8	6	649	34,089	691	34,089

Cu/C paste = Copper/graphite paste (Molykote® 1000)

 G_{F} = ratio of yield point. When tightening according to guidelines and with no deviation, this is the pre-stress achieved expressed as % of yield point.

 μ_{th} = thread friction coefficient

 μ_{h} = under head friction coefficient

1 lbf = 4.448 N

1 ft-lb = 1.356 Nm

Thread friction coefficients have theoretical values but are verified through testing. Under head friction coefficients have been established by tests. Torque guidelines for other bolt grades are available through your local Nord-Lock representative.

Nord-Lock 254 SMO® washers

EN 1.4547 or equivalent, surface hardened

254 SMO[®] is a high performance austenitic stainless steel (according to EN 1.4547) with greater mechanical strength and resistance against corrosion than most austenitic stainless steel grades. The material is resilient against pitting and crevice corrosion due to high contents of chromium, nickel, molybdenum and nitrogen. Nord-Lock 254 SMO[®] washers are specially designed for chloride rich processes and salt water solutions / atmospheres, i.e. environments where stainless steel washers made of EN 1.4404 are not suitable.

NL3ss-254–NL8ss-254 Ø_i±0.004 inch NL10ss-254–NL39ss-254 Ø_i±0.008 inch



NL3ss254 –NL24ss -254 (NL1"ss-254) Ø_o±0.008 inch NL27ss-254–NL39ss-254 Ø_o±0.012 inch

- Please consult our website for current dimensions and 2D / 3D CAD models: **www.nord-lock.com/cad**
- Information regarding changes in materials and dimensions are available through www.nord-lock.com/pcn

Torque guidelines

Nord-Lock 254 SMO[®] washers with **stainless steel bolt**, lubricated with copper/graphite paste (Molykote® 1000).

				⁵ _ε =65% , μ _h =0,13		5 _ε =65% μ _h =0,13
Washer size	Bolt size	Pitch [TPI]	Torque [ftlb]	Clamp load [lb]	Torque [ftlb]	Clamp load [lb]
NII 2 254		40	0.0	242	0.7	242
NL3ss-254	#5	40	0.6	342	0.7	342
NL3.5ss-254	#6	32	0.8	392	0.9	392
NL4ss-254	#8	32	1.4	602	1.5	602
NL5ss-254	#10	24	2.1	756	2.3	756
NL1/4" ss-254	1/4	20	5.1	1,368	5.3	1,368
NL8ss-254	5/16	18	10	2,249	11	2,249
NL3/8"ss-254	3/8	16	18	3,320	19	3,320
NL11ss-254	7/16	14	28	4,553	30	4,553
NL1/2"ss-254	1/2	13	43	6,072	46	6,072
NL14ss-254	9/16	12	62	7,781	66	7,781
NL16ss-254	5/8	11	85	9,663	90	9,663
NL3/4"ss-254	3/4	10	103	9,884	110	9,884
NL22ss-254	7/8	9	165	13,637	176	13,637
NL1 "ss-254	1	8	250	17,886	266	17,886
NL30ss-254	1 1/8	7	355	22,542	377	22,542
NL36ss-254	1 3/8	6	649	34,089	691	34,089

Cu/C paste = Copper/graphite paste (Molykote® 1000)

 $\rm G_{\rm F}$ = ratio of yield point. When tightening according to guidelines and with no deviation, this is the pre-stress achieved expressed as % of yield point.

 μ_{th} = thread friction coefficient

 $\mu_{\rm h}$ = under head friction coefficient

1 lbf = 4.448 N

1 ft-lb = 1.356 Nm

Thread friction coefficients have theoretical values but are verified through testing. Under head friction coefficients have been established by tests. Torque guidelines for other bolt grades are available through your local Nord-Lock representative.

D	im	ension	chart

Washer size	Bolt	size	ø	ø [inch]	Thickness T	Min.	Approx weight
	UNC	Metric	[inch]	[inch]	[inch]	package [pairs]	lbs / 100 pairs
						[]=	
NL3ss-254	#5	M3	0.13	0.28	0.09	200	0.09
NL3.5ss-254	#6	M3.5	0.15	0.30	0.09	200	0.09
NL3.5spss-254	#6	M3.5	0.15	0.35	0.09	200	0.15
NL4ss-254	#8	M4	0.17	0.30	0.09	200	0.09
NL4spss-254	#8	M4	0.17	0.35	0.09	200	0.15
NL5ss-254	#10	M5	0.21	0.35	0.09	200	0.13
NL5spss-254	#10	M5	0.21	0.43	0.09	200	0.24
NL6ss-254		M6	0.26	0.43	0.09	200	0.20
NL6spss-254		M6	0.26	0.53	0.08	200	0.35
NL1/4"ss-254	1/4″		0.28	0.45	0.09	200	0.20
NL1/4"spss-254	1/4″		0.28	0.53	0.09	200	0.33
NL8ss-254	5/16"	M8	0.34	0.53	0.08	200	0.26
NL8spss-254	5/16"	M8	0.34	0.65	0.08	200	0.48
NL3/8"ss-254	3/8″		0.41	0.65	0.08	200	0.42
NL3/8"spss-254	3/8″		0.41	0.83	0.09	200	0.84
NL10ss-254		M10	0.42	0.65	0.08	200	0.40
NL10spss-254		M10	0.42	0.83	0.08	200	0.82
NL11ss-254	7/16″	M11	0.45	0.73	0.09	200	0.57
NL12ss-254		M12	0.51	0.77	0.08	200	0.51
NL12spss-254		M12	0.51	1.00	0.13	100	1.83
NL1/2"ss-254	1/2″		0.53	0.77	0.08	200	0.53
NL1/2"spss-254	1/2″		0.53	1.00	0.12	100	1.76
NL14ss-254	9/16"	M14	0.60	0.91	0.12	100	1.08
NL14spss-254	9/16"	M14	0.60	1.21	0.12	100	2.49
NL16ss-254	5/8″	M16	0.67	1.00	0.12	100	1.30
NL16spss-254	5/8″	M16	0.67	1.21	0.13	100	2.49
NL18ss-254		M18	0.77	1.14	0.13	100	1.76
NL18spss-254		M18	0.77	1.36	0.13	100	3.44
NL3/4"ss-254	3/4"		0.79	1.21	0.13	100	2.12
NL3/4"spss-254	3/4"		0.79	1.54	0.13	100	4.72
NL20ss-254		M20	0.84	1.21	0.12	100	1.83
NL20spss-254		M20	0.84	1.54	0.13	100	4.36
NL22ss-254	7/8″	M22	0.92	1.36	0.13	100	2.62
NL22spss-254	7/8″	M22	0.92	1.65	0.13	50	5.34
NL24ss-254		M24	1.00	1.54	0.13	100	3.64
NL24spss-254		M24	1.00	1.91	0.13	50	7.72
NL1"ss-254	1"		1.10	1.54	0.13	100	3.13
NL1"spss-254	1″	M27	1.10	1.91	0.23	50	11.90
NL27ss-254				1.65		50	6.83
NL27spss-254	1 1/0″	M27 M30	1.12 1.24	1.91 1.85	0.22	25	11.77
NL30ss-254 NL33ss-254	1 1/8" 1 1/4"	M30 M33	1.24	1.85	0.22	50 25	8.90 8.51
		M36	1.35	2.17	0.23	25	12.13
NL36ss-254 NL39ss-254	1 3/8" 1 1/2"	M39	1.47	2.17	0.23	25	14.85
INL3955-204	1 1/2	10123	1.59	2.50	0.25	25	14.80

Nord-Lock washers made of 254 SMO[®] quality are standard stock items, yet subject to prior sale.

Nord-Lock washers joint guide



Tapped holes

Nord-Lock washers safely lock the bolt against the underlying surface.



Counter bores

The outer diameter of regular Nord-Lock washers is designed for counter-bore holes according to DIN 974, i.e. the washers fit under the head of standard bolts.



Through holes

As for all locking washers, through holes require two pairs of Nord-Lock washers - one pair for securing the bolt and a second pair for securing the nut. Turn both fasteners in order to close the cams on both washer pairs before tightening to minimize settlements. Keep the nut secured whilst tightening the bolt.



Stud bolts

Nord-Lock washers safely lock the nut on stud bolts and eliminate the need for adhesives.



or with soft underlying surface, use a flanged nut / bolt together with Nord-Lock "SP" washers with enlarged outer diameter.

Large / slotted holes



Applications with large / slotted holes or soft underlying surfaces To optimize the load distribution for applications with large / slotted holes

Soft underlying surfaces




Designs where Nord-Lock washers are not recommended

- Mating surfaces that are not locked in place (see left figure)
- Mating surfaces harder than the washers
- Very soft mating surface, e.g. wood, plastic
- Applications with extremely large settlements
- Non-preloaded joints

If your application corresponds to one or more of the above mentioned design criteria, contact your Nord-Lock representative and we will help you find an alternative solution.

Nord-Lock washers with enlarged outer diameter

Nord-Lock washers are available with an enlarged outer diameter, referred to as "sp" washers. "sp" washers are designed for use on large / slotted holes, painted / sensitive surfaces or soft materials. Use Nord-Lock "sp" washers with flanged bolts or nuts for optimum load distribution.





A flanged nut and Nord-Lock "sp" washers increase the load supporting surface for applications with slotted holes.

By using "sp" washers, the load is distributed over a larger surface which can be more gentle for sensitive surfaces. Please consult Nord-Lock to find the optimal solution for your application.



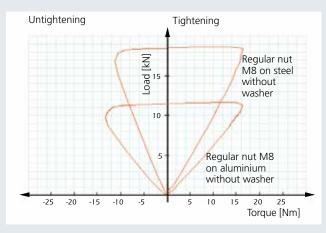
Nord-Lock "sp" washers on soft metal.

Nord-Lock "sp" washers on painted surface.

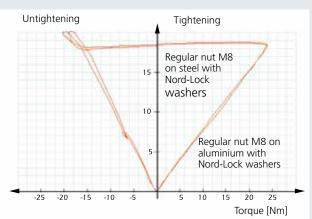
Nord-Lock "sp" washers on fibre surface.

Uniform friction with Nord-Lock washers

It is important to have control over the friction conditions in order to obtain the desired preload when tightening a joint.



When no washer is used under the fastener, the friction depends on the contact surface. At a given torque, the obtained preload will vary depending on the contact material.



When using Nord-Lock washers, sliding always occurs between the upper washer and the bolt head / nut. At a given torque, the preload will be the same, regardless of the contact material.

Nord-Lock provides customized torque guidelines for your application, contact your nearest representative.

Your partner in bolt securing



The Nord-Lock Group is continuously developing new innovative solutions. In addition to the Nord-Lock washers, our product offering consists of several technologies, all developed and designed in-house. Contact us to learn more about our current range of products or please visit **www.nord-lock.com**

Nord-Lock wedge-locking

Nord-Lock's innovative and multiple award-winning X-series washers provide maximum security for critical bolted joints that are exposed to spontaneous bolt loosening and slackening. Nord-Lock has also developed the SC-washers which increase the security for steel construction and are designed for HV/HR sets.

Customer unique solutions

Over the years, the Nord-Lock Group has entered several partnerships to develop unique solutions for the most creative designs. Let us help you find the optimum solution for your specific requirements.















SUPERBOLT

Multi-jackbolt tensioning

Superbolt multi-jackbolt tensioning is an innovative technology for tightening of medium to large bolts and studs. The method is simple, accurate and cost effective. Only hand tools are required to tighten even the largest of bolts. Superbolt tensioners can be threaded onto a new or existing bolt, stud, threaded rod or shaft.

Expansion bolting

Superbolt Expansion bolts replace traditional interference or force fit bolts. They offer tremendous radial expansion and joint clamping power in one bolting system. Radial expansion is critical for rotating couplings or alignment systems that require the bolts to be able to handle transfer of forces in shear. Expansion bolts are available for blind hole and through hole applications.

BOLTIGHT

Hydraulic bolt tensioning

Boltight bolt tensioning tools are used all over the world, from the high performance standard tool range to the uniquely designed tools to suit market and application requirements. The tools are lightweight, compact and easy to use with a focus on safe operation and product quality. Products include hydraulic bolt tensioners, subsea bolt tensioners, hydraulic nuts, echometer and more.



Performance Services

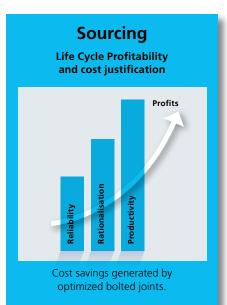
Nord-Lock Performance Services will assist you in identifying ways in which your company can increase its competitiveness. A Performance Services project can be initiated to solve a specific problem; alternatively the goal can be to create an overview of possible improvements. Each project is designed to meet customer specific needs and challenges. We can investigate current applications as well as future designs.

Presence in your market

The Nord-Lock Group includes subsidiaries, in-house laboratories on three continents, and a worldwide network of authorized distributors. Our philosophy is to be close to our customers, to speak your language and to help you achieve secure and effective bolted joints. To find the complete list of Nord-Lock representatives, please go to **www.nord-lock.com/contact**



Nord-Lock global chain of services



Design / Production



Joint calculation and simulation. Real life testing and validation. Custom designs.

Aftermarket

On-site and remote product training as well as service and retrofitting



Increasing the knowledge for operators and engineers. Installation support.

When **safety** really matters



Joining parts together is one of the most critical steps when delivering a product or system. The Nord-Lock Group is focused on solving the toughest bolting challenges. We offer a unique combination of bolting expertise and a wide product range, including wedge-locking technology and Superbolt tensioners — all designed and developed in-house.

Nord-Lock holds decades of documented success in every major industry, including oil and gas, energy, transportation and mining. Our Production System includes rigorous internal testing and full traceability, and our products hold several certificates from independent institutes including ABS, DIBt, DNV and TÜV. The tools available through Nord-Lock Performance Services add value throughout a project and ensure that your bolting application pays back multiple times. We can also assist you in the design phase with joint simulation and testing. Additionally, we help you ensure successful operations over time with our onsite support and remote product training.

Our mission is to safeguard human lives and customer investments by securing the world's most demanding applications. The Nord-Lock Group looks forward to being your partner in bolting solutions.

Authorized distributor:

© Copyright 2017 Nord-Lock Group. NORD-LOCK, SUPERBOLT, BOLTIGHT and EXPANDER SYSTEM are trademarks owned by different companies within the Nord-Lock Group. All other logos, trademarks, registered trademarks or service marks used herein are the property of the Nord-Lock Group. All rights reserved.



